

# **Untitled I-IX by Cy Twombly**

Untitled I-IX is a series of nine paintings created by American artist Cy Twombly in which he drew white lines on a blue background. He starts with straight and angular marks before creating wide loops in the lower parts of the paintings.





### **Did You Know?**

The white lines represented in these paintings was a way of the artist expressing his emotions.


Untitled I-IX, series of 9 panels



## **Create Your Own Series!**


Draw a line of loops in the top part of the first box while slowly widening the size of the loops as you continue to the bottom part. Repeat this exercise in the second and third boxes.

Play with lines by making some thicker, thinner or lighter. You can even draw similar marks on top of each other!





## **Plank Idol with Two Heads**



#### Plank idol with two heads

Cyprus, 2300–1900 BCE, polished and incised terracotta, Louvre Abu Dhabi

This little statue is a huge mystery. We don't know its function or what it represents, but if we look closer, we can recognize two human forms! Are they family members, a couple of ancestors or maybe even siblings?

Notice how different parts of the body are represented by using only geometric shapes and lines.




### Look closer!

Can you spot the eyes, nose and hair of each figure? Now try to find elements of clothing and jewellery. There is a belt and a necklace!



# **Geometry**

Draw a human figure using only geometric shapes and lines inspired by the artwork. Have fun drawing yourself, a friend or a family member.





## **Dish with Four Flowers**



#### Dish with four flowers

Ottoman Empire, Turkey, Iznik, Circa 1575, painted ceramic underglaze, Louvre Abu Dhabi

This dish is named after the town of Iznik in Turkey where it was produced. It is decorated with nature-themed patterns and flowers. The colours are quite unique.

The Ottomans were fascinated by the shades of blue and white used in Chinese porcelain, so they started using them in their ceramics. Overtime, they added more colours to their palettes such as the red and green you see in this dish.



### Look closer!


How many types of different flowers can you recognize on this dish?



## **Create!**

Decorate your own dish with unique patterns. They could be floral, geometric, figurative, etc.

Don't forget to add colors to your design!





# **Embarkation of the Emperor of China**

A tapestry is a heavy fabric woven with rich, colorful designs or scenes, usually hung on walls for decoration. This tapestry from France shows a Chinese emperor seated on a boat decorated with dragons and garlands before the eyes of an empress. A tapestry like this tells a story.



nt of Culture and Tourism – Abu Dhabi / Thier

### **Embarkation of the Emperor of China**






Try and imagine the conversation taking place. What do you think the emperor is saying?

## **Find the Details!**

Take a closer look at this tapestry. Which of these elements can you find?





# Food for Thought - Al Muallaqat



#### Food for Thought - Al Muallaqat

Maha Malluh, Saudi Arabia, Riyadh 2013, eleven burned cooking pots, Louvre Abu Dhabi



Look at all these pots! Why do you think Maha Malluh used them in her artwork?

In many of her works, Maha Malluh recycles and reuses things around her. The objects she chooses often tell stories about the people who used them. These cooking pots were used to prepare special meals in Saudi Arabia. When people cook and eat together, they share many exciting stories and tales. The pots in this artwork recall and celebrate Arab traditions.



# **Stories of Objects**

Now it's your turn!

Use this space to tell a story about a memorable meal you had with special people, family or friends.

Write about the experience, the memories you made, the smells and colours and most importantly how it made you feel.